The conservation status and priorities for albatrosses and large petrels distributed in the WCPFC area

Agreement on the Conservation of Albatrosses and Petrels (ACAP)



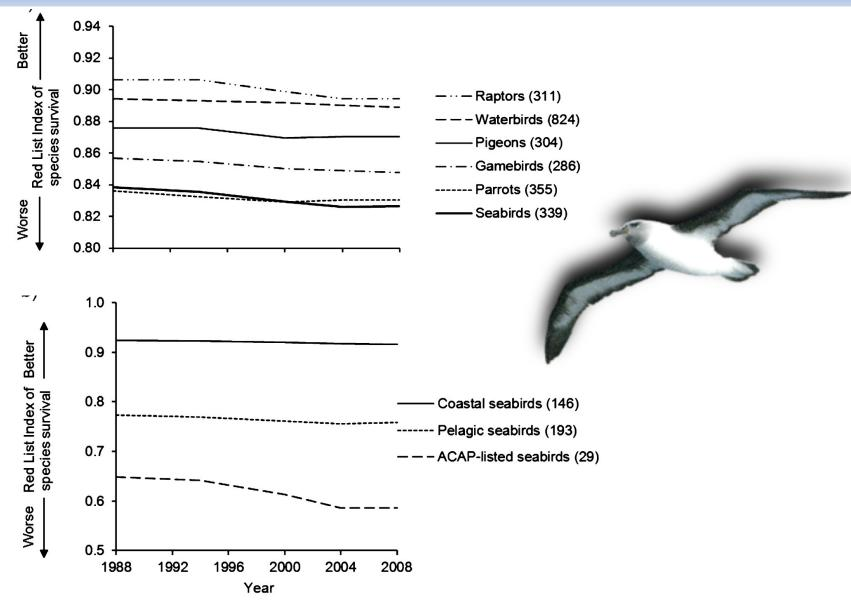




WCPFC-SC14-2018/ EB-WP-14

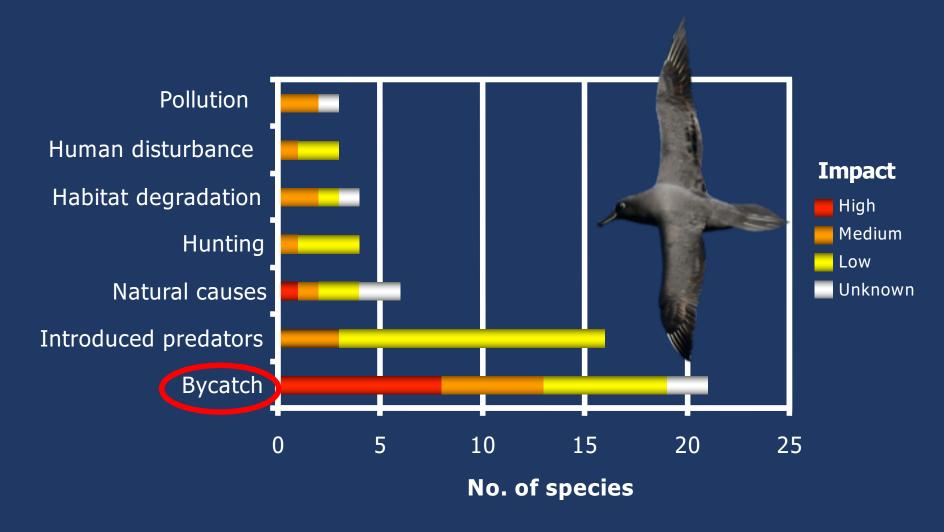


IUCN Red List index of species survival



Croxall et al. 2012. Bird Conservation International 22, 1-34

Threats to albatrosses and petrels



Updated conservation status of albatrosses and petrels

Phillips et al. (2016) The conservation status and priorities for albatrosses and large petrels. Biological Conservation 201: 169-183

BirdLife International (2017) Re-assessment of IUCN Red List (Threat) status










Species	Common name	Annual breeding pairs (latest census year) ¹	Current Trend 1996-2016 ² (trend confidence)	IUCN Status 2017 ³
Diomedea antipodensis	Antipodean Albatross	6,709 (1995-2017)	↓ (High)	EN
Diomedea sanfordi	Northern Royal Albatross	5,135 (2017)	?	EN
Procellaria westlandica	Westland Petrel	2,827 (2011)	↔ (Low)	EN
Thalassarche chrysostoma	Grey-headed Albatross	83,999 (1982-2017)	↓ (Medium)	EN
Diomedea epomophora	Southern Royal Albatross	7,924 (1989-2017)	↔ (Medium)	VU
Diomedea exulans	Wandering Albatross	8,149 (1981-2017)	↓ (High)	VU
Phoebastria albatrus	Short-tailed Albatross	893 (2002-2017)	† (High)	VU
Procellaria aequinoctialis	White-chinned Petrel	1,257,568 (1984-2015)	↓ (Very Low)	VU
Procellaria parkinsoni	Black Petrel	1,500 (2016)	↓ (Medium)	VU
Thalassarche eremita	Chatham Albatross	5,296 (2011)	↔ (High)	VU
Thalassarche impavida	Campbell Albatross	21,648 (2012)	↔ (Low)	VU
Thalassarche salvini	Salvin's Albatross	41,214 (1986-2014)	↓ (Low)	VU
Phoebastria immutabilis	Laysan Albatross	666,658 (1982-2017)	↔ (High)	NT
Phoebastria nigripes	Black-footed Albatross	69,969 (1976-2017)	↑ (Medium)	NT
Phoebetria palpebrata	Light-mantled Albatross	10,637 (1954-2017)	?	NT
Procellaria cinerea	Grey Petrel	75,565 (1979-2017)	↓ (Very Low)	NT
Thalassarche cauta	Shy Albatross	14,683 (2015-2017)	↓ (Low)	NT
Thalassarche bulleri	Buller's Albatross	32,701 (1984-2017)	↔ (Low)	NT
Thalassarche steadi	White-capped Albatross	95,917 (2009-2015)	?	NT
Macronectes giganteus	Southern Giant Petrel	47,716 (1958-2017)	↑ (Medium)	LC
Macronectes halli	Northern Giant Petrel	10,691 (1973-2017)	↑ (Medium)	LC
Thalassarche melanophris	Black-browed Albatross	688,230 (1982-2017)	↑ (High)	LC



ACAP High Priority Populations



- Population declining by > 3% annually
- Represents > 10% of global population
- Major cause of decline Bycatch

ACAP High Priority Populations

	Added	Species	Site
2		Wandering Albatross	South Georgia (Islas del Sur) ¹
		Black-browed Albatross	South Georgia (Islas del Sur) ¹
	2011	Tristan Albatross	Gough Island
		Sooty Albatross	Crozet Island
		Sooty Albatross	Prince Edward Islands
2		Grey-headed Albatross	South Georgia (Islas del Sur) ¹
	2016	Indian Yellow-nosed Albatross	Amsterdam Island
	2016	Balearic Shearwater	Balearic Islands
		Waved Albatross	Espanola Island
	2017	Antipodean Albatross	Antipodes Islands

Agreement on the Conservation of Albatrosses and Petrels