

TECHNICAL AND COMPLIANCE COMMITTEE

Eighth Regular Session

26 September- 1 October 2013 Pohnpei, Federated States of Micronesia

Annual Report on Eastern High Seas Pocket Special Management Area Reporting

WCPFC-TCC9-2013-RP07 10 September 2013

Paper prepared by the Secretariat

1. WCPFC9 adopted TCC8 recommendations concerning the eastern high seas pocket (EHSP), which were:

"372. TCC8 recommended that additional resources be provided to the Secretariat for ongoing MCS data entry and analysis to support the EHSP special management area, subject to discussions related to the TCC Work Plan and Budget 373. TCC8 recommended that the Secretariat undertake a further review of compliance issues relevant to the EHSP and present its findings to WCPFC9". (WCPFC9, Attachment N)

2. In response to the above recommendations, a new database module for the EHSP has been developed as part of the IMS development, to capture and analyze the EHSP data. The Secretariat also undertook further analysis as requested by TCC8 and presented this to WCPFC9 (WCPFC9- 2012-IP17). In 2013, an analysis of reporting received from each CCM under CMM 2010-02 was included in this year's draft CMR (covering 2012 activities). This paper will provide a report on the EHSP based on available data held by the Secretariat and the activities the Secretariat currently undertakes for the EHSP-SMA.

3. TCC is invited to note the activities underway.

CCMs reporting on implementation of CMM 2010-02 through Annual Report Part 2 and CMR

4. CMM 2010-02 was included in last year's and this year's Annual Report Part 2. From the 2012 Part 2 reports received covering activities for 2011, twenty one (21) CCMs reported the measure is either not applicable to them; they have no vessels authorized to fish in the high seas or no vessel operating in the EHSP. Eight (8) CCMs provided affirmative response that they have implemented or in the process of implementing, either one or all of the paragraphs (2, 3, 4 and 6) of the measure.

5. In the 2013 Annual Report Part 2 report covering activities for 2012, CCMs' responses to paragraph 2 of the measure was either N/A, No (not implemented) or Yes (fully implemented) with an ability to provide additional information, should they wish. Of the 34 CCMs who submitted Annual Report Part 2 in 2013, 11 reported they have fully implemented the reporting provisions of this CMM (paragraph 2), whilst 4 CCM stated they have not fully implemented this requirement and 19 CCMs states the measure is N/A to them.

Review of available data relevant to the EHSP

Entry and Exit Report and VMS

6. Paragraph 2 of the measure requires flag vessels to submit entry and exit reports to the Commission in a prescribed format at least 6 hours prior to entry and no later than 6 hours prior to exiting the EHSP. Annex 2 provides a summary of the entry and exit reports received together with the Entry and Exit Alert generated by the Commission VMS, by year. Annex 1 provides a more detailed information on the entry and exit reports received together with the Entry and Exit Alert generated by the Commission VMS. It appears that some of the reports received contain positions (latitude and/or longitude) that place the vessels outside the EHSP. The Secretariat, with the newly developed database, is currently undergoing data migration that has identified and looked to address these issues. However, as this is still a work in progress, this paper takes the entry and exit reports received as it is. Annex 5 provides a list of vessels that submit an entry/exit report to the Secretariat.

7. Paragraph 2 of the measure also state that the report shall also contain estimated catch (kgs) onboard. Annex 3 shows the estimated catch as reported in the entry and exit report by year, noting also that there may be some revisions of these figures once the data is "cleaned" and migrated to the database.

8. Unfortunately, as advised by SPC, operational data for the EHSP were not submitted by some fleets. Since there were considerably more catch/effort data (75% of total effort according to VMS data) for those fleets that did not provide operational data, it was more useful to produce summaries of VMS data which are more representative of effort by fleet. This is provided in Annex 4.

Available information on transshipment activities in the EHSP

9. Vessels intending to transship in the EHSP are required to indicate this to the Commission in the reporting format in paragraph 2 of the measure. The number of reports received by the Secretariat indicating "Y" (Yes) to vessels' intention to transship in the EHSP was: 2 Entry reports from 2 vessels in December 2011; 2 Entry and 2 Exit reports from 2 vessels in April 2012 and 1 Exit report from 1 vessel in June 2012. Transshipment activities undertaken in the EHSP shall be in accordance with CMM 2009-06 which includes providing transshipment notifications or declaration as stipulated in paragraph 35. The Secretariat received no transshipment notifications or declarations from these vessels indicating "Y" to transshipment in the EHSP. Reviews of the VMS tracks of these vessels, around the reported dates, do not appear to indicate any possible transshipment and no fish carrier was reporting via VMS in the EHSP around these periods.

10. Further, there was no transshipment activities related to the EHSP reported in any of the observer reports available through the ROP. One observer report though noted transferring of goods between a carrier and a longliner. In this instance, the Secretariat received EHSP entry and exit reports from both the carrier and the longliner with the carrier noting in the entry report that it will "...deliver provision to the longliner but not any transshipment...". In terms of sightings, the Secretariat has not received any sighting reports related to the EHSP.

HSBI in the EHSP

11. In 2012, two Members conducted HSBI in the EHSP and 11 boarding were undertaken, 6 of which detected violations. These violations were mostly non-reporting of entry into the EHSP and two violations were sharks related (CMM 2010-07). In 2013, 2 Members conducted HSBI in the EHSP and

11 vessels were boarded and 6 of these vessels were found in violations of the CMMs. CMMs violated included non-reporting of entry into the EHSP, VMS, sharks and CMM 2009-01.

Administrative tasks and activities underway

12. The entry and exit reports are submitted to the Secretariat via email and are entered and stored in an Excel file. It is noted that the compliance with the reporting requirements under the measure, is not as rigorous as it should be, as:

- Entry and Exit reports are often incomplete
- Entry and Exit reports are not submitted in the format specified in paragraph 2 of the measure

13. In addition, Date/Time, Lat/Long and estimated catch are reported and recorded in varying units/formats. A new database module for the EHSP has recently been developed, as part of the IMS development, to capture and analyze the EHSP data. Data migration from the Excel based file to the new database is currently underway. The database is anticipated to, together with continuous feedback to CCMs and/or vessels, improve quality of data, timeliness and analysis capability.

14. If there is an opportunity for the CMM 2010-02 requirements to be reviewed, it is recommended that CCMs consider including clearer specifications to address the impreciseness of reporting in this and similar CMMs. For example, vessels may report date/time in either GMT or local time, and lat/long information could be received in 'true degrees' or 'decimal degrees'. If standard units cannot be agreed, it would be nonetheless useful if CCMs could state explicitly as part of their reporting to WCPFC, which format they are using for date/time and lat/long.

15. The Entry/Exit reports received are also transmitted to the SMA-partners, in accordance with paragraph 2, on a routine basis. In addition, the SMA Partners requested and are receiving 100nm buffer VMS data, in accordance with the Data Rules and Procedures. Further, Cook Islands¹ and French Polynesia² have waters under its national jurisdiction included in the Commission VMS in accordance with Article 24(8) of the Convention.

16. The Secretariat also maintains a 'live list' of all fishing vessels present in the EHSP in the secure page. Access to this 'live list' has recently been rectified to be made available to all CCMs in accordance with paragraph 5 of the measure.

17. To assist with internal record keeping at the WCPFC Secretariat, copies of entry and exit reports that are required in accordance with paragraph 2 to be submitted the Commission, can be sent to the Secretariat to email: <u>contact.ehsp@wcpfc.int</u>

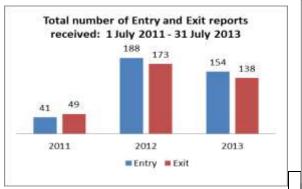
¹ 14 May 2010

² 16 June 2013

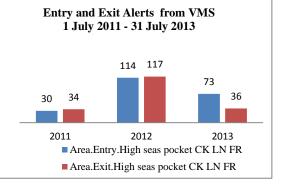
Annex 1: Provisional Summary of the entry and exit reports received by WCPFC with the Entry and Exit Alert generated by the Commission VMS by flag for 2012. This table does not take into account all recent submissions and updates provided as replies to the draft Compliance Monitoring Report 2013, and may be subject to revision.

	WCPFC VMS ENTE		ENTRY	NTRY		EXIT	
	Count of vessels detected	Manual position reporting	VMS alert	Manual Report	VMS alert	Manual Report	
Cook Islands	3	0	1 from 1 vessel	2 from 2 vessels	2 from 2 vessels	2 reports from 2 vessels	
China	58	0	57 from 52 vessels	79 from 39 vessels	48 from 35 vessels	73 from 38 vessels	
Fiji	23	0	15 from 15 vessels	12 from 9 vessels	23 from 18 vessels	11 from 6 vessels	
Japan	1	0	1 from 1 vessel	2 from 2 vessels	1 from 1 vessel	2 from 2 vessels	
Kiribati	2	0	3 from 2 vessels	4 from 2 vessels	2 from 1 vessel	4 from 2 vessels	
Panama	1	0	1 entry from 1 vessel	0	1 exit from 1 vessel	0	
Chinese Taipei	30	0	38 from 21 vessels	67 from 8 vessels	46 from 28 vessels	71 from 5 vessels	
United States of America	4	0	4 entry from 3 vessels	0	4 exit from 2 vessels	0	
Vanuatu	5	0	3 from 3 vessels	8 from 6 vessels	3 from 3 vessels	8 from 7 vessels	

Annex 2: Summary of the number of Entry and Exit reports received (Figure 1) and the Entry and Exit Alerts generated by VMS (Figure 2).

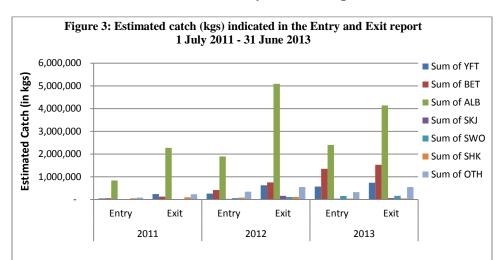






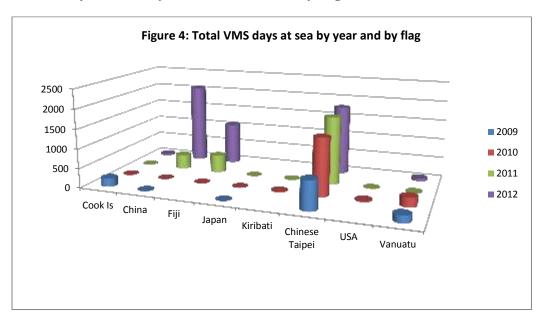
Count of the number of vessels submitting entry/exit reports as well as generated entry/exit alerts generated by VMS

WCPFC VMS		ENTRY		EXIT	
Count of vessels detected by year	Manual position reporting	VMS alert	Manual Report	VMS alert	Manual Report
2011	0	24	29	26	31
2012	0	85	84	84	78
2013	0	58	93	31	92



Annex 3: Estimated catch as indicated in the Entry and Exit Report submitted to the Secretariat

Year	Sum of YFT	Sum of BET	Sum of ALB	Sum of SKJ	Sum of SWO	Sum of SHK	Sum of OTH
2011	294,662	189,881	3,117,426	21,007	24,244	159,807	317,925
Entry	50,367	57,988	841,589	5,811	8,592	61,952	84,470
Exit	244,295	131,893	2,275,837	15,196	15,652	97,855	233,455
2012	892,337	1,175,134	6,980,266	192,150	180,887	201,906	895,430
Entry	265,362	417,301	1,893,086	29,011	66,871	84,573	345,638
Exit	626,976	757,834	5,087,180	163,139	114,016	117,333	549,792
2013	1,311,047	2,886,334	6,538,274	102,223	327,025	100,651	876,187
Entry	572,636	1,353,957	2,401,082	38,751	159,659	47,071	326,092
Exit	738,410	1,532,377	4,137,192	63,472	167,366	53,580	550,094
Grand Total (kgs)	2,498,046	4,251,350	16,635,966	315,380	532,156	462,364	2,089,541



Annex 4: Summary of VMS days at sea in the EHSP, by flag

Annex 5: List of vessels that submit an entry/exit report to the Secretariat, from 1 July 2011 – 31 July 2013

Flag	Vessel Name	IRCS
China	DONG YU JI 19	BKWR
China	DONG YU JI 23	BKXF
China	HAI XING 715	BZ7VG
China	HAI XING 716	BZ8VG
China	HAI XING 717	BZ9VG
China	HAI XING 718	BZ1VH
China	HONG YANG 2	BBLY1
China	HONG YANG NO.3	BBLY2
China	HONG YANG NO.8	BBIW8
China	HONG YANG NO.88	BBIO8
China	HONG YANG NO.89	BBIO9
China	HONG YANG NO.9	BBIW9
China	HONG YUAN YU 89	BBIE3
China	HONGYANG 8	BBIW8
China	HONGYANG 9	BBIW9
China	HUA NAN YU 711	BZXD22
China	HUA NAN YU 712	BZXD23
China	HUA NAN YU 716	BZXD24
China	HUA NAN YU 717	BZXD25
China	HUA NAN YU 718	BZXD26
China	HUA NAN YU 719	BZXD27
China	HUA NAN YU 721	BZXD28
China	HUA NAN YU 722	BZXD29
China	HUA NAN YU 731	BZXD33

China	HUA NAN YU 732	BZXD34
China	HUA NAN YU 736	BZXD35
China	HUAN NAN YU 711	BZXD22
China	JIN SHENG NO.3	BZZY7
China	LU RONG YU SHUI 228	BBLZ2
China	LU RONG YUAN YU 25	BBKF
China	LU RONG YUAN YU 27	BBZN2
China	LU RONG YUAN YU 28	BBZN3
China	LU RONG YUAN YU 29	BBZN4
China	LU RONG YUAN YU 769	BBKF1
China	LU YUAN 23	BBCH3
China	LU YUAN 24	BBCH4
China	PING TAI RONG 13	BZ9VD
China	PING TAI RONG 19	BZ2VT
China	PING TAI RONG 31	BZ7VE
China	PING TAI RONG 39	BZ8VE
China	PING TAI RONG 49	BZ5VT
China	PING TAI RONG 8	BZ2UO
China	PING TAI RONG 9	BZ8VD
China	PING TAI RONG 9	BZ9VD
China	PING TAI RONG NO.6	BZ9VD
China	PING TAI RONG NO.8	BZ2UO
China	RONG DA YANG 16	BBLZ8
China	RONG DA TANG 10	BBLZ9
China	RONG DA TANG 17	BBGA6
China	RONG DA TANG 18 RONG DA YANG 19	BBGA0 BBGA7
China	RONG DA TANG 19 RONG DA YANG 28	BBGA8
China	RONG DA YANG 29	BBGA6
China China	RONG DA YANG 6	BBLZ4
China	RONG DA YANG 7	BBLZ5
China	RONG DA YANG 8	BBLZ6
China	RONG DA YANG 9	BBLZ7
China	RONG TAI 8	BBCH8
China	RONG YUAN YU 805	BBLZ3
China	RONG YUAN YU 86	BBIE
China	RONG YUAN YU 87	BBIE1
China	RONG YUAN YU 88	BBIE2
China	RONG YUAN YU 89	BBIE3
China	RUN DA 3	BBCH6
China	RUN DA 5	BBCH7
China	RUN DA YANG 6	BBLZ4
China	SHEN GANG FA NO.1	BZXD4
China	SHEN LIAN CHENG 760	BZXC23
China	SHENG LIAN CHENG 733	BZXC23
China	SUN STAR 6	BZTH9
China	SUN STAR 7	BZTY2
China	XIN SHI JI 12	BZUS9
China	ZHONG RONG 13	BBFB3

China	ZHONG RONG 15	BBFB4
China	ZHONG SHUI 702	BZZZ6
China	ZHONGRONG 13	BBFB3
Chinese Taipei	CHARNG SHING YUAN NO.12	BJ4918
Chinese Taipei	CHI FA NO.888	BG3681
Chinese Taipei	CHIN YU CHENG NO.6	BJ4807
Chinese Taipei	CHU HUAI NO.368	BJ4592
Chinese Taipei	CHU HUAI NO.628	BJ4953
Chinese Taipei	CHU HUAI NO.638	BJ4988
Chinese Taipei	CHU HUAI NO.668	BJ4791
Chinese Taipei	CHU HUAI NO.826	BJ4895
Chinese Taipei Chinese Taipei	CHU HUAI NO.828	BJ4993 BJ4988
Chinese Taipei	CHUAN HSIN NO.128	BJ4969
<u>^</u>		ВН3292
Chinese Taipei	HOU CHUN NO.1	
Chinese Taipei	LIAN JI FA NO.212	BJ4974
Chinese Taipei	LIEN CHI FA No.24	BJ4877
Chinese Taipei	LU SOON NO.116	BI2575
Chinese Taipei	LUNG SOON NO.116	BI2575
Chinese Taipei	MING JYH FWU NO.16	BJ4923
Chinese Taipei	SEA HAWK NO.18	BJ4957
Chinese Taipei	SEA HAWK NO.68	BJ4958
Chinese Taipei	SHENG I TSAI NO.688	BG3685
Chinese Taipei	SHENG JYI SHYANG NO.1	BH3380
Chinese Taipei	SHIN JAAN SHIN	BJ4817
Chinese Taipei	SHIN JAAN SHIN NO.101	BJ4976
Chinese Taipei	SHIN JAAN SHIN NO.102	BJ4588
Chinese Taipei	SHIN JAAN SHIN NO.102	BJ4588
Chinese Taipei	SHIN JAAN SHIN NO.103	BJ4588
Chinese Taipei	SHIN JAAN SHIN NO.66	BJ4960
Chinese Taipei	SHUNN SHING NO.626	BG3671
Chinese Taipei	SHUNN SHING NO.626	BG3671
Chinese Taipei	YI SIANG FU	BK7258
Chinese Taipei	YULONG	BJ4704
Chinese Taipei	YU LONG FA NO.22	BJ4878
Chinese Taipei	YU LONG FA NO.36	BJ4931
Chinese Taipei	YU LONG NO.10	BJ4806
Chinese Taipei	YU LONG NO.12	BJ3721
Chinese Taipei	YU LONG NO.18	BJ4536
Chinese Taipei	YU LONG NO.2	BJ4874
Chinese Taipei	YUH YIH FA NO.168	BH3386
Cook Islands	GRACE 1	E5U2210
Cook Islands	KEMA	E5U2157
Cook Islands	VIKING SPIRIT	E5WY
FSM	CFA21	V6P021
Fiji	CHUNG KUO NO.86	3DOO
Fiji	FENG YUH NO.6	3DWF
Fiji	HSIN LONG 1	2011/1
~	II III LUNG I	3DWI

Fiji	HSINLONG NO.5	3DWM
Fiji	RITUNA NO.1	3DZF
Fiji	RITUNA NO.3	3DUL
Fiji	RUIFENG 3	3DUK
Fiji	RUIFENG NO.1	3DUF
Fiji	RUIFENG NO.2	3DUG
Fiji	RUIFENG NO.3	3DUK
Fiji	SUN STAR 2	3DSR
Fiji	SUN STAR 3	3DOQ
Fiji	ZHONG DA 5	3DNS
Fiji	ZHONG DA 6	3DNT
Japan	CHOKYU MARU NO.68	7LQK
Japan	KAIHATSU MARU	JGOG
Japan	KAISEI MARU NO.8	JCMK
Kiribati	SHIN HO CHUN NO.101	T3LR
Kiribati	SHIN HO CHUN NO.102	T3LN
Marshall Islands	M/T B.ACE	V7VL4
United States	PACIFIC RANGER	WDE5730
Vanuatu	CHUNG KUO NO.232	YJRW 8
Vanuatu	CHUNG KUO NO.818	YJRY3
Vanuatu	CHUNG KUO NO.828	YJRY 4
Vanuatu	CHUNG KUO NO.838	YJRY5
Vanuatu	CHUNG KUO NO.858	YJRY9
Vanuatu	FORTUNA NO.1	YJRT2
Vanuatu	FORTUNA NO.12	YJRT5
Vanuatu	GILONTAS NO.168	YJQZ5
Vanuatu	HARIMA 2	YJTB3
Vanuatu	LONG BOW NO.7	YJRT7
Vanuatu	M.V. HARIMA 2	YJTB3
Vanuatu	NINE LUCKY NO.6	YJSY4
Vanuatu	SHIN JAAN SHIN NO.168	YJRT3
Vanuatu	TAIHO MARU	YJRZ2